## **Classroom Dollars and Proposition 301 Results**

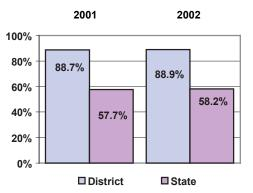
# **Blue Elementary School District**

District size: Small Grades served: Pre-K-8 Students attending: 1 Number of certified teachers: 1

#### **Comparative Information**

	District	State
Student/teacher ratio 2001:	2.0	18
Student/teacher ratio 2002:	1.0	17.9
Average teacher salary 2001:	\$32,000	\$37,176
Average teacher salary 2002:	\$33,000	\$39,973





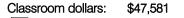
2002 classroom dollar ranking: 2 of 229 districts

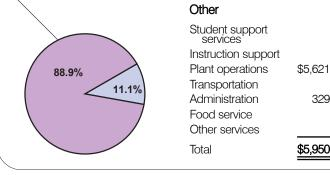
#### Administrative costs

	District		Peer group*	State
	2001	2002	2002	2002
Percentage	0.4%	0.6%	15.0%	10.2%
Per-pupil	\$120	\$329	\$1,216	\$599

\* Peer group consists of similarly sized districts

#### Total 2002 per-pupil expenditures: \$53,531





329

\$5,950

### **Arizona LEARNS Achievement Profiles**

Number of schools: 1

"Excelling" schools:	0	"Maintaining" schools:	0
"Improving" schools:	0	"Underperforming" schools:	0
Unrated schools:	1		

Proposition 301				
Revenues:				
Total	<b>2002 Actual</b> \$810	2003 Estimated \$373		
Expenditures:	2002 Actual	2003 Budgeted		
Base		\$ 260		
Performance		260		
Menu	_	540		
Total	<u>\$0</u>	\$1,060		

Proposition 301 expenditures were 0 percent of the District's \$53,531 current operating expenditures in fiscal year 2002.

#### District-reported 2002 results

The District did not spend any Proposition 301 monies • in fiscal year 2002.