Yarnell Elementary School District

Yavapai County District size, location: Very small, Rural

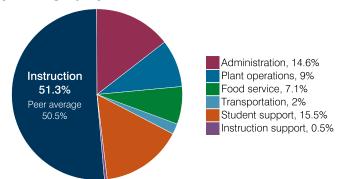
Efficiency peer groups 11 and T-11, Achievement peer group 20¹ Students attending: 46

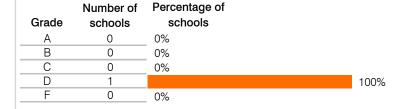
Legislative district(s): 1 Number of schools:

OPERATIONAL EFFICIENCY

STUDENT ACHIEVEMENT, STUDENT AND TEACHER MEASURES, AND REVENUES

Spending by operational area



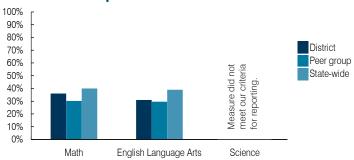


Efficiency measures relative to peer averages

Operational			Peer	State
area	Measure	District	average	average
	Cost per pupil	\$2,560	\$3,064	\$860
Administration	Students per administrative position	24	33	66
Plant	Cost per square foot	\$4.25	\$7.31	\$6.34
operations Square footage per student		370	371	156
Food service	Cost per meal	\$8.19	\$5.79	\$3.02
Transportation	Cost per mile	\$0.80	\$1.94	\$4.05
Transportation	Cost per rider	\$480	\$1,614	\$1,301

Students who passed State assessments

ADE-assigned school letter grades



Per pupil spending

			Peer	State	
	Di	istrict	average	average	
Spending by area	2017	2018	2018	2018	
Instruction	\$ 11,739	\$ 8,959	\$ 8,493	\$ 4,480	
Administration	2,395	2,560	3,064	860	
Plant operations	2,372	1,572	2,439	988	
Food service	1,377	1,245	932	425	
Transportation	951	343	973	388	
Student support	3,473	2,707	656	693	
Instruction support	65	86	400	462	
Total operational	22,372	17,472	16,957	8,296	
Land and buildings	1,497	2,288	965	827	
Equipment	249	75	562	409	
Interest	2	8	25	228	
Other	111	20	88	169	
Total nonoperational	1,859	2,391	1,640	1,633	
Total per pupil spending	\$ 24,231	\$ 19,863	\$18,597	\$ 9,929	

Student and teacher measures

	Peer	State
District	average	average
93%	94%	94%
N/A	N/A	N/A
37%	39%	19%
31%	17%	12%
8.8	12.3	18.4
\$46,594	\$46,899	\$48,951
\$2,935	\$4,418	\$6,411
16.5	13.4	11.4
0%	6%	19%
	93% N/A 37% 31% 8.8 \$46,594 \$2,935 16.5	District average 93% 94% N/A N/A 37% 39% 31% 17% 8.8 12.3 \$46,594 \$46,899 \$2,935 \$4,418 16.5 13.4

Per pupil revenues

т от рари тотошог	Di	strict	Peer average	State average	
Revenues by source	2017	2018	2018	2018	
Federal	\$ 2,021	\$ 1,694	\$ 3,021	\$ 1,317	
State	7,191	6,929	4,788	4,011	
Local	16,890	11,954	12,812	4,592	
Total per pupil revenues	\$26,102	\$20,577	\$ 20,621	\$ 9,920	
Select revenues from commo	on sources				
Equalization formula funding	\$ 10,943	\$ 9,257	\$ 8,282	\$ 5,585	
Grants	2,618	3,979	3,020	1,241	
Donations and tax credits	496	255	125	90	
Select revenues from less common sources			Number recei	•	

Select revenues from less co	receiving		
Desegregation	\$ 0	\$ 0	0 of 56
Small school adjustment	14,439	4,153	45 of 56
Federal impact aid	0	0	5 of 56
Voter-approved levy increases	0	0	5 of 56

See Appendix A for information such as districts included in each peer group and Appendix B for sources and methodology.

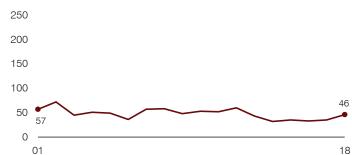
Yarnell ESD—page 2

Instructional spending percentage

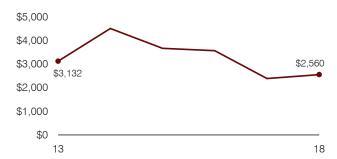
Year: 2001 2002 2003 2004 2005 2006 2007 2008 2009 2010 2011 2012 2013 2014 2015 2016 2017 2018 Percentage: 56.4 57.8 57.1 54.2 53.2 43.7 51.6 50.0 49.3 52.3 53.2 49.8 51.6 48.3 47.1 50.3 52.5 51.3

TRENDS AND FINANCIAL STRESS ASSESSMENT Fiscal years as indicated

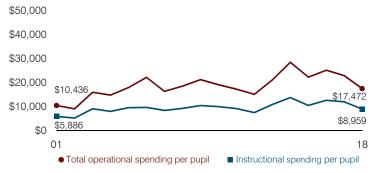
Students attending



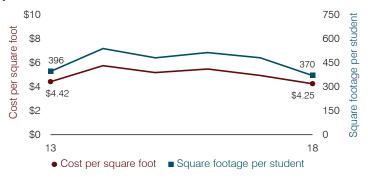
Administrative cost per pupil



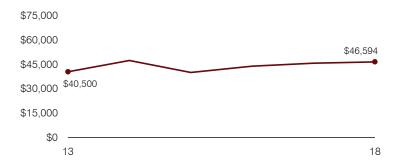
Total operational and instructional spending per pupil (inflation adjusted to 2018 dollars)



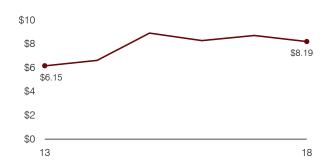
Plant cost per square foot and square footage per student



Average teacher salary



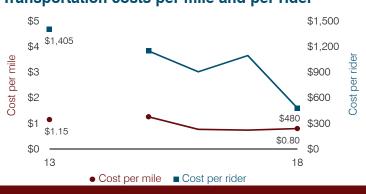
Food service cost per meal



Financial stress assessment

Overall financial stress leve	el:	Low	
Measure: 2016 through 2018			Assessment
Change in number of district students			Small school adjustment
Spending exceeded operating/capital budgets		No overspending	
Spending increase election results			No election held
Operating reserve percentage, Trend			37.5%, Varying
Years of capital reserve held			1 to 3 years
Current financial and internal control status			Compliant
Low	Moder	ate	High

Transportation costs per mile and per rider



Arizona Auditor General

Arizona School District Spending—Fiscal Year 2018 | March 2019 | Report 19-203